



Product: Rotowash R30

Type: Rapid Scrub-Wash-Dry



Rotowash R30

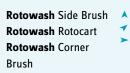
rotowash

Optional Accessories:

One machine for multiple applications

Specifications	Rotowash R30			
Single-Phase Induction Motor,	550w			
Various Ratings Available eg 230V 50H	z			
Brush Speed	650rpm			
Cleaning Width	300mm			
Solution Capacity (ltr)	1.5			
Injection	Gravity			
Brush Pressure	300g/m ² 20.5kg 366mm			
Weight				
Length				
Width	403mm			
Clearance Height	205mm			
Coverage (Hard Floors)	375m ² /h*			
Coverage (Carpets)	150m ² /h*			
	(*up to)			









rotowash

R30 - The Power of Performance


The stick handle enhances flexible working in tight areas. An optional tank is available.

- A Handle for left and right hand operation switches motor by tilting
- **B** Easy grip water release control
- C Pivoting quick release cable holder
- D 10m mains cable
- G Anodized aluminium handle, easy to stow
- H Waste water tray lid with water level indicator
- I Clean water tray
- K Bowden controlled water distribution
- L Coupling disconnects handle
- M Brush pressure control knob
- P Heavy duty

side and front protector bumpers

- R Easy to fit and remove brush axles
- S Built-in brush location plate for simple and fast fitting of brushes
- T Retractable transport rollers suspend load on brushes while not in operation
- U Cylindrical brushes, easy to remove without using any tools.

 Available in multiple colours for hygiene control
- V Easily removable waste water tray
- W Safety thermal cut-out control
- X Specially coated aluminium body housing for high mechanical resistance



brush range

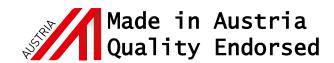
Standard Polishing Horsehair Scrubbing Abrasive

Hard Floors	Vinyl/Lino	*	*			
	Terrazzo/Marble	*	*			
	Concrete/Stone	*			*	*
	Profiled Rubber	*				
	Tiles	*			*	
Haı	Safety Floors	*			*	
Carpet Polished	Resin Floors	*			*	
	Wooden Floors		*	*		
	Sports Floors	*				
	Vinyl/Lino		*			
	Terrazzo/Marble		*			
	Rubber Floors	*	*			
	Wood Floors		*	*		
	Oiled Woodfloors		*	*		
	Industrial	*	*			
	Commercial	*	*			
	Domestics	*	*			
	Metal Floors	*			*	*
	Entrance Matting	*				*

The specially designed brushes can clean any type of floor, be it flat or profiled. The bristles of the brush can reach deep down into the irregularities of floors, such as grouted tiles, studded rubber, entrance matting, escalator steps etc, and yet they are equally effective for scrubbing and buffing flat surfaces such as vinyl, terazzo and wood. On carpets the versatile brushes extract the dirt, lift the pile and leave the carpet clean, well groomed and dry within minutes.







Rotowa/h products conform to the highest standards of design and safety set by these organisations. We place Quality, Ergonomics and Eco-awareness at the very heart of our design principles.

(1)		I.M.Q Italy
OVE		O.V.E Austria
0		DEMKO Denmark
®	+	E.I. Finland
		V.D.E Germany
0	#	NEMKO Norway
(S)	+	SEMKO Sweden
SEN	+	SEV Switzerland
(Va		BSI United Kingdom
CE	0	Conformity European

Dept of Environment Approved Systems